

Bimodal wireless pairing and streaming guide

Cochlear™ Nucleus® 8 Sound Processor and ReSound hearing aids



Smart Hearing Alliance

Smart bimodal pairing with an Android[™] device

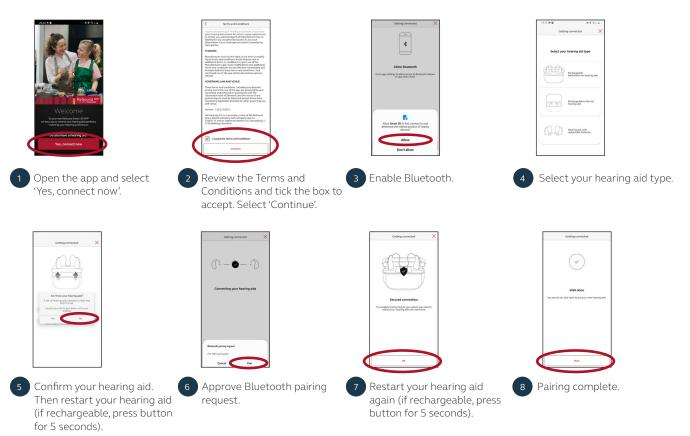
You can stream sound simultaneously to your Cochlear[™] Nucleus[®] 8 Sound Processor and compatible ReSound hearing aid from a compatible Android device^{*}. Each hearing device should be individually paired for Android streaming.

Important: your clinician must link your hearing devices and assign your hearing aid to the correct ear before you can pair to your Android device. Your hearing aid should be paired first followed by your sound processor.

ReSound hearing aid

To pair with a compatible Android device you will need the ReSound Smart 3D[™] app version 1.25.0 or higher.

New users of the ReSound Smart 3D app



Existing users of the ReSound Smart 3D app

If you are already using ReSound Smart 3D with a paired Android device when your phone manufacturer enables the Audio Streaming for Hearing Aids (ASHA) functionality, follow these steps.



Image: Window Control
Image: Control

Image: Contro
Image:



	(
Guiding) tips		
Auto-ac	ctivate flavorit	e locations	
Activat	e Check My F	it.	
GENERAL			
About			
Legal in	formation		
Suppor			
Country	y. United Stat	195	
10	<u>©</u>	-8	
No.	556A	19.000	~

Open the 'More' menu in the app and select 'Pair new hearing aids'. You will then be taken through the relevant steps in the instructions above for New users of the ReSound Smart 3D app.

Swipe down from the top on the screen to open the Settings menu, then hold the Bluetooth icon for 2 seconds.

2 Hold the settings icon for 'ASHA's Hearing Aids' for 2 seconds.

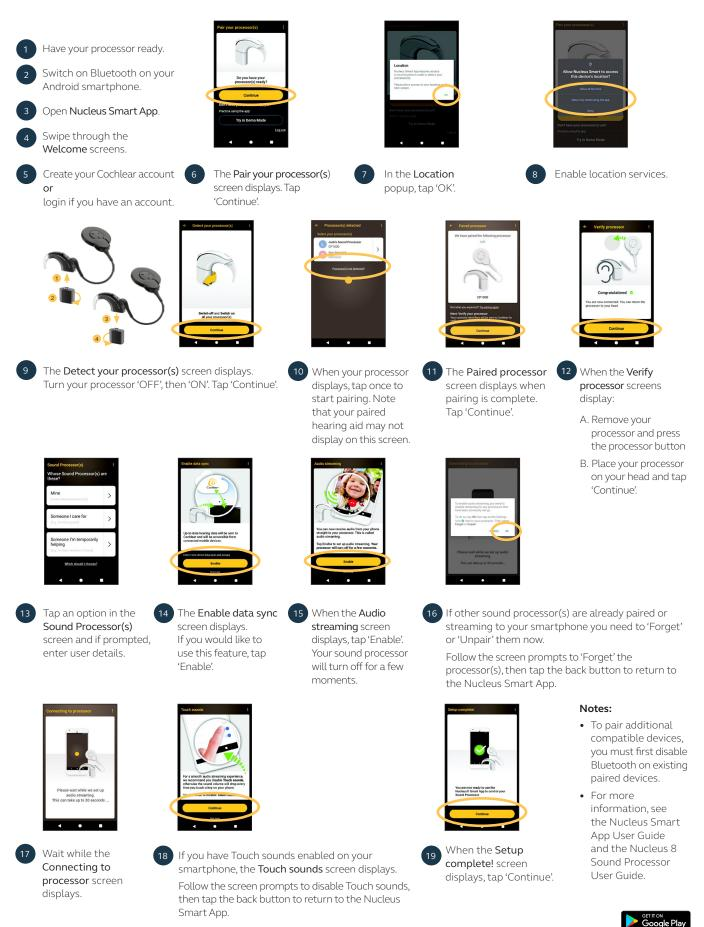
* For compatibility information and devices visit cochlear.com/compatibility and resound.com/compatibility

^ Firmware may vary depending on hearing aid.

Nucleus 8 Sound Processor

To pair with a compatible Android device you will need to use the Cochlear[™] Nucleus Smart App.

Note: When trying to pair or connect your sound processor with the app, you may experience interference from some devices (e.g. microwave ovens, wireless routers or TV streamers). If this happens, move away from the device and try again.



Smart bimodal pairing with a compatible Apple device

You can stream sound simultaneously to your Nucleus® 8 Sound Processor and compatible ReSound hearing aid from a compatible Apple device*.

Important: your clinician must link your hearing devices and assign your hearing aid to the correct ear before you can pair to your Apple device.

Pairing your sound processor and hearing aid to your compatible Apple device



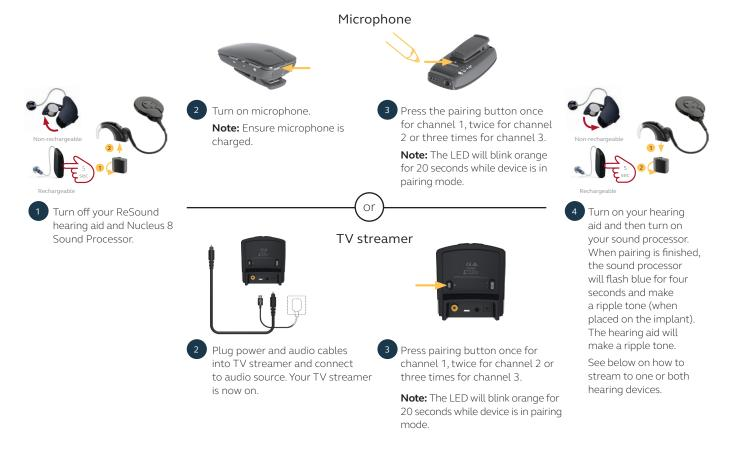
Pairing to more than one iPhone, iPad or iPod touch

You can pair your sound processor and hearing aid with up to five compatible Apple devices, but you can only control them from one Apple device at a time. To manually change connection between devices you have previously paired to, turn off Bluetooth on the connected device, and turn on Bluetooth on the device you want to connect to. Your hearing devices will then automatically connect to the second device.

Bimodal pairing with wireless accessories

You can stream to your Nucleus 8 Sound Processor and ReSound hearing aid from a ReSound Multi Mic, Cochlear Mini Microphone 2+, ReSound TV Streamer 2 or Cochlear TV Streamer.

Pairing your sound processor and hearing aid with a wireless accessory



Control streaming to your sound processor and hearing aid from a wireless accessory

Note: Streaming must be started and stopped on each device individually.

Both devices



Streaming to both ears

Through the compatible Apple device's accessibility menu you can control streaming to both the sound processor and hearing aid.* Triple click the home or side button to access controls for turning on a streaming source and to adjust volume.#

Nucleus 8 Sound Processor



Press and hold the button on your sound processor for 2 seconds, then release the button.



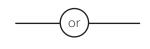
If you would prefer to use the Cochlear CR310 Remote Control to select the audio source, press and hold the Telecoil button for 2 seconds, then release.

ReSound hearing aid



geable

Press and hold the button on your hearing aid for 3 seconds, then release the button. If you have multiple streaming devices paired to your hearing aid, a long press will keep you in streaming mode, while a short press will take you back to your normal listening program.





ReSound Remote Control 2 (optional) Press the streaming button on this remote control.

Cochlear and ReSound collaborate in the Smart Hearing Alliance to develop advanced and innovative hearing solutions for you.



cochlear.com

Cochlear Limited 1 University Ave, Macquarie University, NSW 2109, Australia Telephone: +61 2 9428 6555

Hear now. And always



resound.com

GN Hearing A/S Lautrupbjerg 7, 2750 Ballerup, Denmark Telephone: +45 45 75 11 11

GN Making Life Sound Better

ReSound is part of the GN group. GN makes life sound better through intelligent audio solutions.

Please seek advice from your health professional about treatments for hearing loss. Outcomes may vary, and your health professional will advise you about the factors which could affect your outcome. Always follow the directions for use. Not all products are available in all countries.

The Cochlear Nucleus 8 Sound Processor is compatible with Apple and Android devices. The Cochlear Nucleus Smart App is available on App Store and Google Play. For compatibility information visit www.cochlear.com/compatibility.

Cochlear, Hear now. And always, Nucleus, the elliptical logo and True Wireless are either trademarks or registered trademarks of the Cochlear group of companies (unless otherwise noted).

ReSound is a trademark of GN Hearing A/S.

Select ReSound hearing aids are compatible with iPhone, iPad and iPod touch. The ReSound Smart 3D app is available on App Store and Google Play. For compatibility information visit www.resound.com/compatibility.

Android, Google Play and the Google Play logo are trademarks of Google LLC.

Apple, the Apple logo, FaceTime, Made for iPad logo, Made for iPhone logo, Made for iPod logo, iPhone, iPad Pro, iPad Air, iPad mini, iPad and iPod touch are trademarks of Apple Inc., registered in the U.S. and other countries. App Store is a service mark of Apple Inc., registered in the U.S. and other countries.

The Bluetooth® word mark and logos are registered trademarks owned by Bluetooth SIG, Inc., and any use of such marks by Cochlear Limited is under license.

© Cochlear Limited 2022. D1979402 V1 2022-08